





One cabinet at a time





- Door profiles for every style
- Variety of wood species options
- Hand-applied finish options
- Three construction types

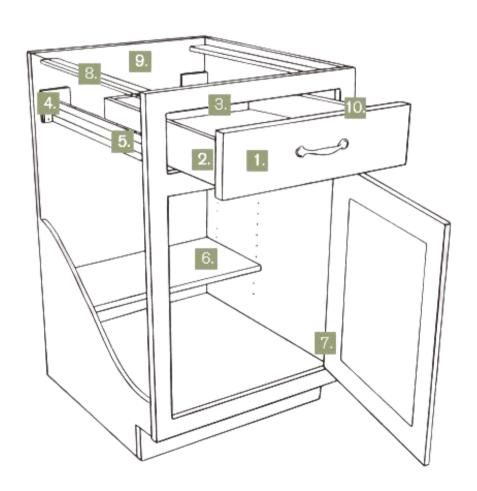
- Any Sherwin-Williams Paints
- Wide array of standard cabinets
- Customizations available
- Soft close doors & drawers





CABINET CONSTRUCTION

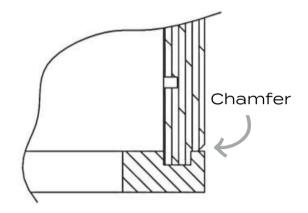
- 1. Solid wood face frame & drawer boxes
- 2. 5/8" thick dovetail drawer construction
- 3. Full-depth drawer construction
- 4. 100 lb. static under-mount drawer glides
- 5. Soft-close full-extension drawers
- 6. 3/4" thick adjustable shelving
- 7. 6-way soft-close adjustable hinges
- 8. 3/4" thick full-depth plywood I-beam dadoed into sides and face frame
- 9. 1/4" back panel with 1/2" nailer
- 10. 1/2" side panels



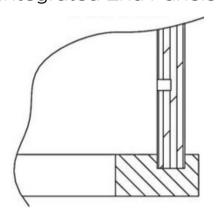


FINISHED ENDS

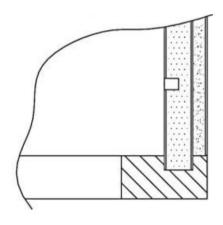
3/4" Finished Plywood Flush Finished End Panels



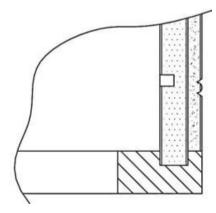
1/2" Finished Plywood Integrated End Panels



1/4" Finished End Panel "Skins"



1/4" Finished Bead Board End Panel "Skins"





DOOR STYLES

Strata**

O=Oak, M=Maple, C=Cherry, H=Hickory



O-M-C

Juno

Laminated



STANDARD STAINS



STANDARD PAINTS

Inkwell



PICK ANY COLOR FROM SHERWIN-WILLIAMS!

Black
1055 36th Street SE, Grand Rapids, MI 49508
www.directsupplyinc.com | P: 616-245-4415 | sales@directsupplyinc.com



OPTIONAL PREMIUM FINISHES





METRO SERIES



STRATA SERIES



^{*} Traditional Overlay

^{**} Painted Face Frame



PREMIUM FINISHES

Hand-Applied Stains

Available in select species, this collection of unique finishes gives homes an authentic, rustic look. The character grade appearances from our Premium finishes are as beautiful as the essence it captures.

Hand-Rubbed Glazing

Glazing is the process of hand-applying a finish that is meant to mimic the natural aging of a cabinet, molding, or accessory. This hand-applied finish will give the impression of the natural patina that would normally take years to occur.

FINISH PACKAGES Vintage



Features Sand-Thru and Roundover finishing techniques .

Cottage



Features Sand-Thru and Roundover finishing techniques.

More severe than Vintage Package.

Rustic

In addition to Sand-Thru and Roundover, Splits/Checks, Worm Holes, Dents/Dings, and Rasping.





STORAGE SOLUTIONS

SUPER SINK BASE DRAWER BREAD BOX APPLIANCE GARAGE REVOLVING BASE CABINET REFRIGERATOR WINE RACK PULL-OUT LAUNDRY BIN REVOLVING OVERHEAD CABINET TRAY DIVIDERS

REVOLVING CORNER BASE WITH PULL-OUT SHELVES

POTS AND PANS PULL-OUT



CUTTING BOARD WITH PULL-OUT CUTLERY TRAY



DRAWER PEG ORGANIZER



ADJUSTABLE PANTRY SHELVES ROLL-OUT PANTRY SHELVES



2-DRAWER BASE W/2 PULL-OUT TRAYS



6" FILLER ORGANIZER



GLASS DOORS WITH GLASS INCLUDED



TOEKICK DRAWER



PULL-OUT DOUBLE RECYCLING/GARBAGE BINS



































